

dot2 THE ESSENCE of MA Lighting

MA Lighting embodies an extraordinary approach towards professional lighting control and enjoys an enviable reputation for quality and reliability. Now MA presents a new compact range of modular lighting control solutions — the dot2.

Designed for smaller and mid-sized projects and venues, dot2 offers advanced functionality, with outstanding ease-of-use. Full tracking backup is available via plug and play networking.

Intuitive operation is the core of the dot2 philosophy and with all connectivity onboard, the dot2 range is suitable for most theatre, touring, corporate, television and education lighting environments.

Discover the free dot2 onPC software and the free dot2 3D visualization software. Test it for yourself!

More details about the dot2 range can be found at www.ma-dot2.com.

The new Range of Lighting



Control Solutions from MA Lighting



dot2 THE ESSENCE of MA Lighting

The essence of something determines its character. All the experience, knowledge and performance which makes something an MA Lighting product, is now condensed into one easy to operate and powerful console — the dot2.

We have created the best user experience with the perfect combination of:

EASY OPERATION | CLEVERNESS | SUITABILITY | MULTILINGUAL | DESIGN | MA DNA

EASY OPERATION

CLEVERNESS

SUITABILITY

- Minimal set-up time by Patch & Go
- Intuitive Graphical User Interface
- The rig at your fingertips with direct fixture control
- Integrated user guidance with Direct Hints
- Capture your design with Store Look
- Access generic fixture functions via Smart Dialogue
- Ensure elegant playback with Track & Shield and Auto-Unblock
- Automated playback page management by Auto-Fix

- Intuitive operating style to suit all users
- Specialist features for various lighting disciplines
- Simple full tracking backup with plug and play hardware
- Scalable to your needs with wings and external touchscreens
- Free onPC and 3D visualiser software

MULTILINGUAL

- Console software in multiple
- Direct Hints in multiple languages
- Online help and tutorials in multiple languages

languages

Multilingual support forum

DESIGN

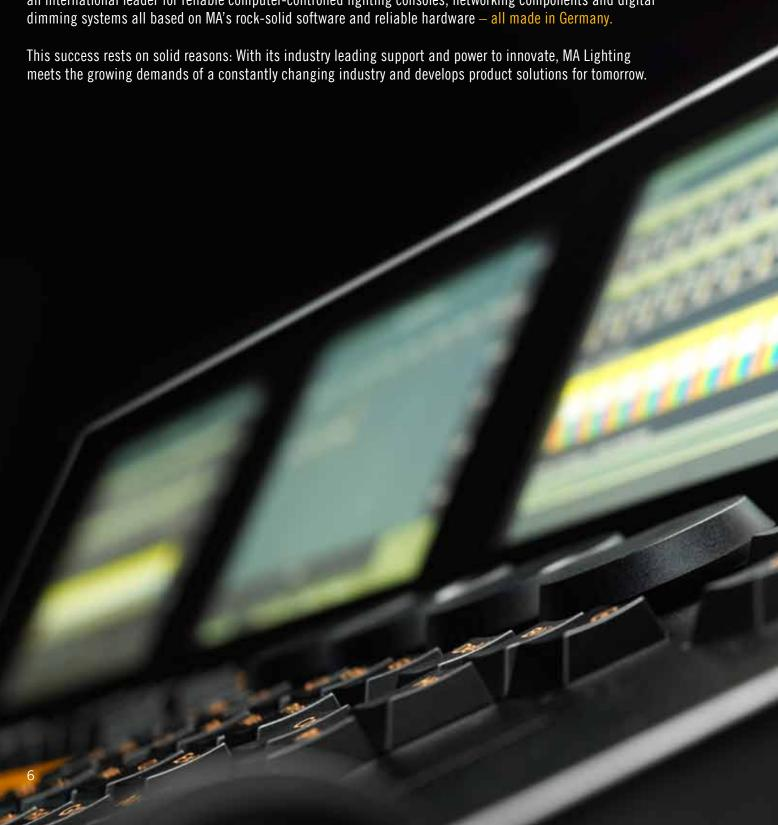
- Compact all-in-one lightweight design
- No external devices needed as all connectivity is onboard
- Every wing comes with an integrated touchscreen

MA DNA

- Decades of experience in developing intelligent lighting control solutions
- Reliable MA hardware made in Germany
- Rock solid MA software made in Germany
- Industry leading support

MA DNA

With decades of experience in developing intelligent lighting control solutions, the MA roots dig deep into the ground of professional lighting control. Since its foundation in 1983, MA Lighting has expanded to become an international leader for reliable computer-controlled lighting consoles, networking components and digital dimming systems all based on MA's rock-solid software and reliable hardware — all made in Germany.





the dot2 range

Intuitive operation is the core of the dot2 philosophy and with a comprehensive set of connectivity hardware on all console models, the dot2 range is suitable for most theatre, touring, corporate, TV and education lighting environments.

The easy to operate dot2 software is available in multiple languages and provides onboard Help and Direct Hints to guide a new user to operate the console to its full potential. Simply Patch & Go, with no additional setup required.

A full range of clever programming and playback features provide intuitive access to advanced functionality. Access to generic fixture functions is via a Smart Dialogue and Store Look functionality ensures you can control and record what's intended.

Automated tools; Track & Shield and Auto-Unblock simplify cue-list management and Auto-Fix allows playback page changes to occur without unexpected results.

The dot2 will feel familiar to theatrical users, 100mm faders provide full access to the master playback list at all times and a tactile level wheel gives access to lighting levels. Command-line syntax is fully supported alongside graphically assisted touch screen control of all features.

Build for touring; the dot2 hardware is compact, durable and remarkably lightweight. Its optional modular plug & play F- and B-wings allow playback expansion and the full-tracking-back-up functionality ensures your show runs trouble free.

Live Time, Tap Sync and multiple touch screens allow instant access to all playback functionality. And sophisticated features like Soft-LTP automatically preserve key-lighting levels without going through black.

The free-of-charge software products dot2 3D and dot2 onPC are available to enhance the dot2 experience.

MA Lighting's visualiser and pre-programming studio, the dot2 3D, is an extremely powerful tool to visualise and design three dimensional lighting systems. Operating via the network, dot2 3D connects to any dot2 console.

The free-of-charge dot2 onPC software also connects to the dot2 3D and incorporates all of the control functions of a real dot2 console.

The dot2 Node4 (1K) leverages years of MA network experience, ensuring frame-synchronous DMX output and provides backup output switching between dot2 consoles. The dot2 Node4 (1K) can also be used in conjunction with the dot2 onPC software as a standalone 1024 channel control solution. Multiple consoles or onPC software can also exist within the same network, allowing same show access for designers, technicians and programmers.





dot2 XL-F



dot2 XL-B



dot2 core



dot2 F-wing



dot2 Node4 (1K)



dot2 B-wing



dot2 3D



dot2 onPC

console combinations

console	DMX Channels	Master Playback Section (2x100 mm Fader)
dot2 core	4,096 Output via 4 x DMX + Ethernet or 4 x DMX via dot2 Node4 (1K)	1
dot2 XL-F	4,096 Output via 4 x DMX + Ethernet or 4 x DMX via dot2 Node4 (1K)	1
dot2 XL-B	4,096 Output via 4 x DMX + Ethernet or 4 x DMX via dot2 Node4 (1K)	1
dot2 onPC dot2 Node4 (1K)	1,024 Output via dot2 Node4 (1K)	0

10





overview

Devices 120211 dot2 core
120212 dot2 XL-F
120213 dot2 XL-B
120221 dot2 F-wing
120222 dot2 B-wing

130215 dot2 Node4 (1K), enables 1024 DMX Ch. with dot2 onPC

Accessories 120231 dot2 Magnetic plate for easy labeling of 6 faders, incl. Edding OHP pen

120232 dot2 Magnetic plate for easy labeling of 8 faders, incl. Edding OHP pen

120233 dot2 Magnetic plate for easy labeling of 48 buttons, incl. Edding OHP pen

120237 LED desk lamp dot2

120234 Dust cover dot2 core

120235 Dust cover dot2 XL-F/XL-B

120236 Dust cover dot2 F-wing/B-wing

130294 dot2 Node4 (1K) 19" rack mounting kit – blank panel

130295 dot2 Node4 (1K) 19" rack mounting kit — XLR connectors

130296 dot2 Node4 (1K) rigging kit

210629 Adapter cable set 4 x DMX/XLR5, 1 x etherCON RJ45

4000016 MA case for dot2 core (by Amptown), fits also two wings


 $4000017\,$ MA case for dot2 XL console (by Amptown),

fits also three wings or one core plus wing

4000018 MA case for dot2 wing (by Amptown), fits one wing

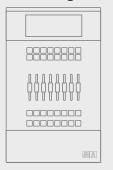
CONNECTIONS for all consoles





physical specs

dot2 F-wing



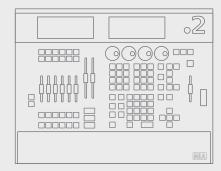
Art. No.: 120221

dot2 B-wing



Art. No.: 120222

dot2 core



Art. No.: 120211

Dimensions 427 x 263 x 161mm /

16.8 x 10.4 x 6.4 inch

Input connectors 1 x etherCON (dot2-Net),

1 x IEC 60320 C13/C14 (IEC cord)

Net weight dot2 F-wing: 3.4kg / 7.5lbs

dot2 B-wing: 3.3kg / 7.3lbs

Operating voltage 120V/230V, 50/60Hz

(automatic detection)

Power 40VA

Dimensions 427 x 546 x 161mm /

16.8 x 21.5 x 6.4 inch

Input connectors 1 x etherCON (dot2-Net, sACN, Artnet),

1 x XLR 5pin (DMX), 1 x XLR 3pin (SMPTE),

1 x DIN (MIDI), 1 x Sub-D 15pol (Analogue Remote),

1 x IEC 60320 C13/C14 (IEC cord)

Output connectors 4 x XLR 5pin (DMX), 3 x USB, 1x DVI-D, 1 x DIN (MIDI),

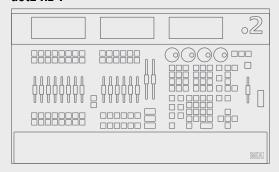
1 x XLR 4pin (Desklamp)

Net weight 7.0kg / 15.4lbs

Operating voltage 120V/230V, 50/60Hz (automatic detection)

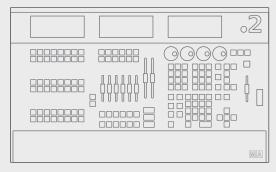
Power 100VA

dot2 XL-F



Art. No.: 120212

dot2 XL-B



Art. No.: 120213

Dimensions 427 x 736 x 161mm /

16.8 x 29 x 6.4 inch

Input connectors 1 x etherCON (dot2-Net, sACN, Artnet),

1 x XLR 5pin (DMX),

1 x XLR 3pin (SMPTE), 1 x DIN (MIDI),

1 x Sub-D 15pol (Analogue Remote),

1 x IEC 60320 C13/C14 (IEC cord)

Output connectors 4 x XLR 5pin (DMX), 3 x USB, 1 x DVI-D,

1 x DIN (MIDI), 1 x XLR 4pin (Desklamp)

Net weight 9.1kg / 20lbs

Operating voltage 120V/230V, 50/60Hz (automatic detection)

Power 100VA

dot2 Node4 (1K)



Art. No.: 130215

Dimensions 130 x 195 x 46mm /

5.2 x 7.7 x 1.9 inch

Input connectors 1 x etherCON (dot2-Net)

Output connectors 4 x XLR 5pin (DMX)

Net weight $0.85 \,\mathrm{kg} / 1.9 \,\mathrm{lbs}$

Operating voltage 120V/230V, 50/60Hz

(automatic detection)

Power 25VA

learn more

Now it is time to find out more about the power and innovation of our dot2 range. On this double page we have listed all the different tools that will help you to delve deeper into the many, many possibilities dot2 has to offer.



discover dot2 with michael







www.ma-dot2.com

support













download


stay connected













www.ma-dot2.com

MA Lighting International GmbH

An der Talle 24-28 | 33102 Paderborn Germany Phone +49 5251 688865-10 | Fax +49 5251 688865-88 sales@malighting.com